

Fibra Danhos CITI Global Property CEO Conference



March 2016

Disclaimer



This presentation has been prepared by Fibra Danhos (or the "Trust") for informational and discussion purposes. It does not constitute or form part of any offer or invitation to sell or issue, or any solicitation of any offer to purchase or subscribe for, any *Certificados Bursátiles Fiduciarios Inmobiliarios* (or the "CBFI") in the Trust, nor shall any part of it nor the fact of its dissemination form part of or be relied on in connection with any contract or investment decision relating thereto. Any such offering may be made only by an offering memorandum and the information contained herein will be superseded in its entirety by such offering memorandum in final form.

This presentation does not contain all the information you should consider before investing in CBFIs of the Trust and no representation or warranty, express or implied, is made by any party as to the accuracy, fairness, completeness or materiality of the information furnished in this presentation, which remains subject to verification, completion and change without notice. Investors should review the offering memorandum (including the information therein as to risks) prior to making an investment decision and should rely only on the information contained in the offering memorandum. The Trust has not authorized anyone to provide you with information different from that contained in the offering memorandum.

The securities mentioned in this document have not been registered under the U.S. Securities Act of 1933, as amended (the "Securities Act"), and may not be offered or sold in the United States absent registration or exemption from registration under the Securities Act.


The information in this presentation includes forward-looking statements which are based on current expectations, beliefs, and predictions about future events. These forward looking statements are subject to known and unknown risks, uncertainties and assumptions about the Trust, its prospects and the economic environment in which it operates that may prove to be incorrect. Accordingly, the events described in such forward-looking statements may not occur and the Trust's objectives may not be realized.

By attending this presentation you agree to be bound by the foregoing limitations and not to distribute, disclose or provide any information discussed today to any other person.



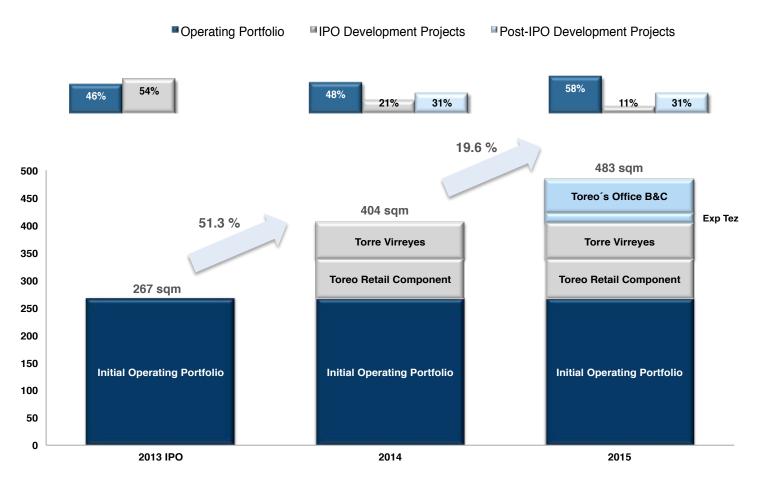
Danhos' DNA

- **Premier quality assets** in retail and office segments, mainly in Mexico City's Metropolitan Area. We strive for quality rather than for quantity.
- Developer, not a consolidator, **creating value** in each new project.
- Experienced and recognized management team. Execution is our commitment.
- **Highest alignment of incentives.** Our Control Trust holds ~45% of the Outstanding CBFIs.
- **Corporate governance** best practices. We are the only Fibra that pays our Advisor's fees with CBFIs.
- **Strong balance sheet**: well-capitalized public entity, currently with no debt.
- Visible and low risk growth strategy.
- Simple strategy, strong execution.



What we've accomplished since our IPO

- We have added 216 thousand premier quality sqm of to our Current Operating Portfolio since our IPO in late 2013.
- Our GLA has grown over 80% since our IPO, which represents a 35.4% CAGR since we became public.
- Execution has been a key driver of our success.

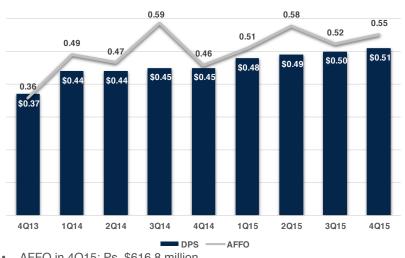




Key Financial Indicators



Constant revenue growth based on organic growth and development • projects.



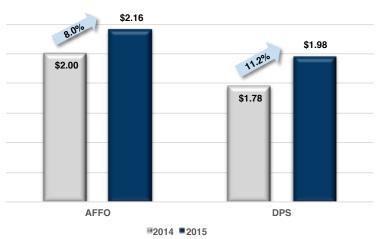
DPS / AFFO per share (quarterly)

- AFFO in 4Q15: Ps. \$616.8 million
- Stable and growing dividend. .

Solid organic Total Revenue and NOI growth



Solid organic growth since our IPO ٠



8.0% growth in AFFO per share

.

11.2% Dividend per share growth, more than 5x the local inflation

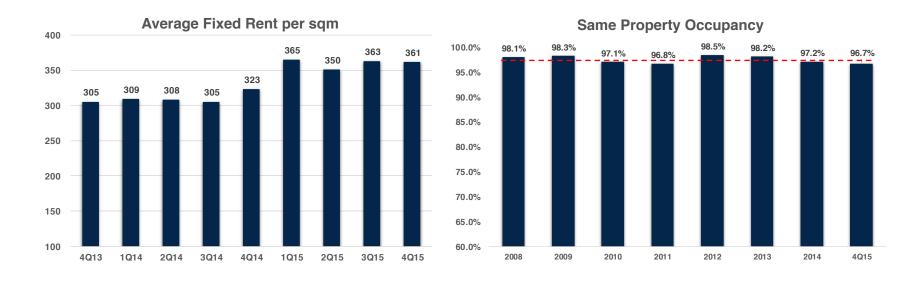
37.4% growth in CBFIs with economic rights ٠

DPS/AFFO

Operating Indicators



- We observed healthy operational trends in our Current Operating Portfolio.
- Since 2008 our portfolio has maintained an average same property occupancy rate of 97.6%.
- The Lease Spread of our Current Operating Portfolio was 8.9% for the period.
- Renewal Rate for 4Q15 was above 99.1%.
- The occupancy cost was 7.1%



Mexican Retail Rent per sqm (MXN\$)¹



Our properties are positioned in the highest rents per sqm in the public real estate market

				L	arge	r th	an 3	0K		E	Betw	een	101	(an	d 30)k		s	mall	er th	nan	10k		-		— F	Portf	olio	aver	rage	rent	t: \$20	05		_		Da	nho	s Av	erag	e re	nt: \$	\$399			
\$495 🔴	\$468	\$444	\$427 🔴	\$419	\$389	\$387 🔴	\$376	\$359	\$352 🔴	333	316 🔵	\$304	04	00	91 ●	0	•	•	•	•	•	•	•	•																						
											\$	ŝ	\$	ŝ	\$2	\$28	\$261	\$259	\$255	\$250	\$245	\$239	\$237	\$235	\$233	\$227	\$218	\$214	\$210	\$206	\$197	\$190	\$190	\$188 *102	\$100 \$100	\$176	\$176	\$175	\$168	\$163	\$161 🔴	\$160 🔶	\$159	\$154	\$152	\$151
G	Ø		a	ŋ	Ű	0	0	8	0	×		B		c	•	S	0	B	g	Ø	Ø	S	a	G	٥	Ø		Ø	Ø	5	G	0	-	- c			Ð		g	0	0		G	5	Ø	0
Danhos Delta	Gicsa Paseo Arcos Bosques	FUNO La Isla Cancún	Danhos Lindavista	FUNO Punta Langosta	Danhos Duraznos	Danhos Toreo	Danhos 222 CC	Danhos Alameda	Danhos Tezontle	Gicsa City Walk	FUNO Terraza Pedregal	FUNO Forum by the Sea	FUNO Gómez Morín	Gicsa Forum Culiacán	FSHOP Puerto Paraíso	Gicsa Paseo Interlomas	FUNO Parques Polanco	FUNO Universidad	FUNO Patria	FSHOP Nima Shops	Gicsa Forum Tlaquepaque	Gicsa Forum Coatzacoalcos	Gicsa Plazas Outlet Lerma	Gicsa Forum Buenavista	FUNO Santa Fe	FUNO Américas Tuxtla	FUNO Plaza Central	FUNO Parque Celaya	FUNO Acapulco Diana	FUNO Malecón	FSHOP Urban Center Jurica	_a Isla Ac	FUNO Pitic City Center	FUNO Santander	FONO Histor Contor Turianilla			FUNO Revolución	FUNO Américas Playa	FUNO Clavería	FUNO Cuemanco	FUNO Cuautitlán	FSHOP Kukulcán Plaza	FUNO Toluca WM	FUNO Aguascalientes	FUNO Forum Tepic

Company	Danhos	GICSA	FUNO	FSHOP	Total
Properties in sample	7	9	27	5	48
Sample average rent	399	291	225	215	272
Properties in Portfolio	7	9	303	17	336
Portfolio average rent	399	291	177	158	205

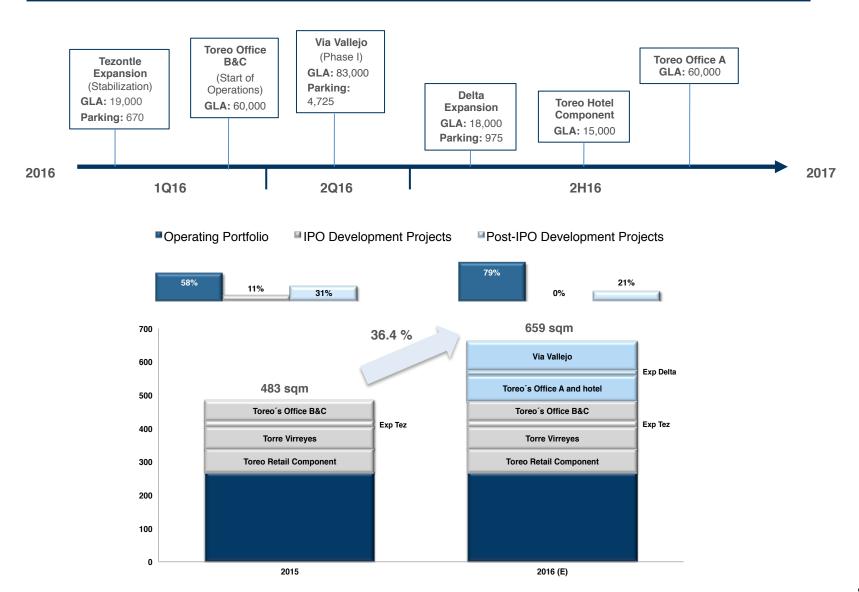
Source: Companies Offering Memorandum, Quarterly reports.

1 Calculated as annualized fixed rent over GLA

2 Danhos' Parque Delta excludes Liverpool's fixed rent

3 Danhos' calculation excludes GLA of tenants who paid rent in advance





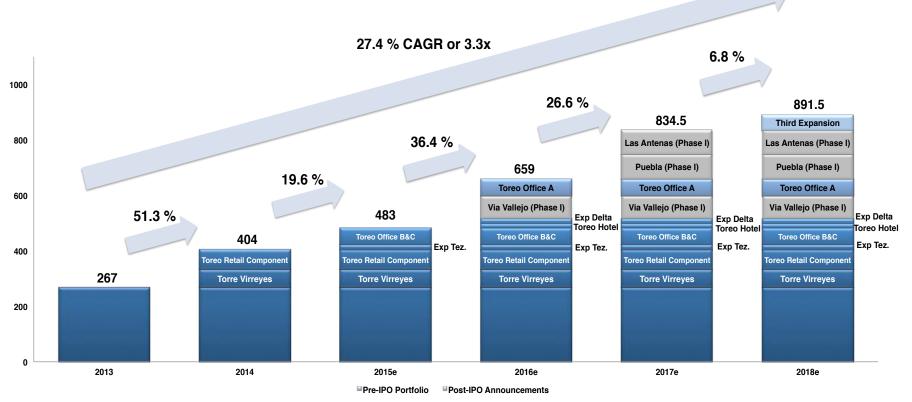
5-year growth plan



Our GLA grew 19.6% in 2015 with the incorporation of Parque Tezontle's Expansion and the end of the works of Toreo Office B&C towers.

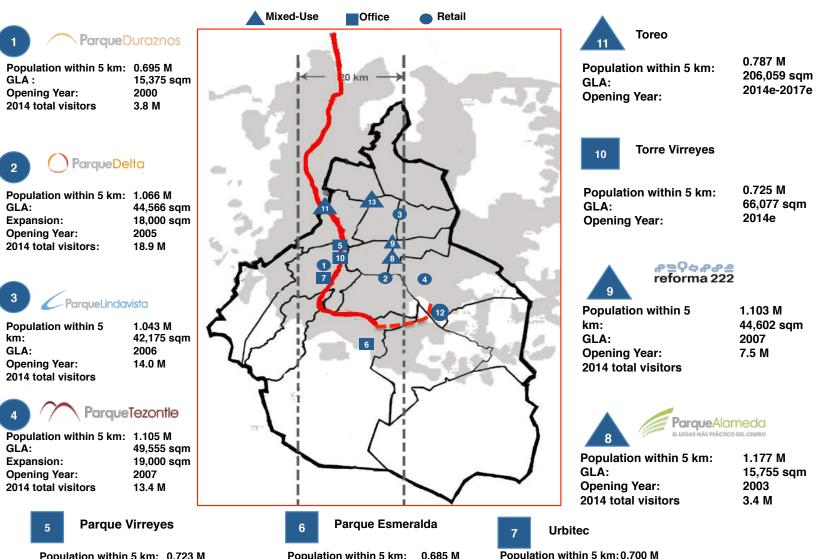
We expect to triple the GLA of our Initial Operating Portfolio (IPO) by the end of 2017.

We expect our GLA to grow at a rate of approximately 31.4% CAGR for the next two years without adding any more projects to the Current Development Portfolio.

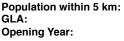


Current Operating Portfolio





Population within 5 km: 0.723 M GLA: 7,937 sqm 1989 Opening Year:



0.685 M 34,057 sqm 2000

GLA:

Opening Year:

12,912 sqm 2009

10

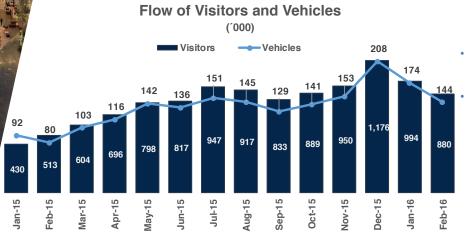




Toreo's Retail component: showing promising trends of stability



* Annual NOI target stated in the Offering Memorandum




- During 4Q15, Toreo's NOI amounted to Ps. \$77.8 million.
- NOI contribution of **19.2%** to the Current Operating Portfolio.
- We received more than 3 million visitors during the quarter and more than 9.5 million visitors during 2015.
- We received more than 500 thousand vehicles during the quarter and more than 1.6 million during 2015.
- Occupancy rate reached 94.3%.
 - Toreo Parque Central Awards:
 - ADI award for the best real estate development in 2014
 - "Obras" magazine award as the best new building in the country in 2014.



Land in the Metropolitan Area of Mexico City

It's not about finding land, it's about creating it. Toreo Case Study:



11/26/2012



2/13/2009



1/30/2014



4/23/2012



4/9/2015

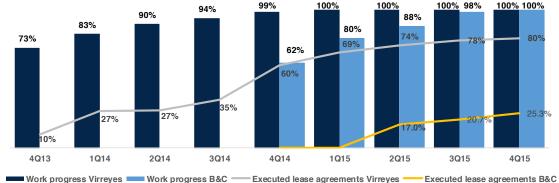


Update: Torre Virreyes





- Pre-leasing progress reached 94.0%, out of which 79.6% corresponded to executed lease agreements.
- NOI amounted to Ps. \$63.3 million pesos, which represent an incremental NOI of 15.2% to the Current Operating Portfolio.
- As of 4Q15, 61.2% of its GLA is under operations.



Construction progress / Lease status

Projects due in 2016: Expansions

Tezontle and Delta expansion projects are progressing as planned.

- Total investment will reach approximately Ps. \$1 billion, 71.3% invested as of 4Q15.
- GLA expected to increase 37,000 sqm. 19,000 sqm in Parque Tezontle and 18,000 sqm in Parque Delta.
- As of 4Q15, we have collected Ps. \$461 million from TAP, mainly from expansions. We expect to receive more in the following quarters until their openings.

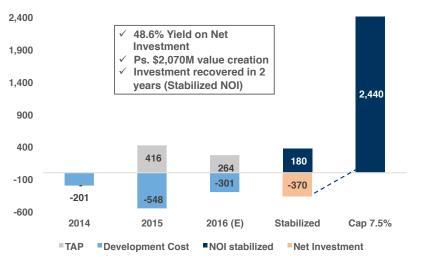
Expansions refresh our image ...

- GLA growth ~40%
- Renovated spaces
- New anchor tenants
- Increased traffic flow

Parque Tezontle

Parque Delta





... while unlocking value to our shareholders

Assumptions:

- Ps. \$1,050 million total Investment:
- Ps. \$680 million TAP
- Ps. \$183 million stabilized NOI
- Hypothetical Cap Rate 7.5%



Land in the Metropolitan Area of Mexico City

It's not about finding land, it's about creating it. Delta and Tezontle Case Studies:

12/2/2001



8/27/2005



12/20/2013



8/8/2015

Projects due in 2016: Toreo's Office and Hotel components



Toreo's Office and Hotel Components

- Our first tenants in towers B&C started operations during January 2016.
- As of today, we have executed lease agreements for 15,168 sqm, which represent 25.3% of the GLA of towers B&C.
- We are in the process of signing 7,997 sqm and we have letters of intent for an additional 15,274 sqm, reaching an overall leasing progress of 64.1% of its GLA
- Development completion schedule: Hotel and Tower A 2H16.
- Total GLA for tower A, B&C and the hotel is approximately 135,000 sqm.
- We have invested Ps. \$1,495.6 million, 74.8% of the total investment for the three towers and the hotel.





Projects due in 2016: Vía Vallejo



Via Vallejo (Phase I)

- Location: Azcapotzalco, Mexico City
- Expected completion date: 2Q2016
- GLA 83,000 sqm.
- The largest shopping center in the Metropolitan Area of Mexico City scheduled to open this year.
- Total payment including plots (Turn Key Project) of approximately Ps. \$3.3 billion with CBFI's.
- 67.2% work progress as of 4Q15
- Pre-leasing progress reached 100%, out of which 81.3% corresponded to executed lease agreements.
- More than 116 brands have executed lease agreements, 70% has already received their spaces to start tenant improvements.
- Among the brands involved in the project are: H&M, Forever 21, SEARS, Cinépolis, Sanborns, ZARA, Bershka, Pull & Bear, Stradivarius, LFT, Sfera, American Eagle, Old Navy, July, Tommy Hilfiger, Guess, Loft, Victoria's Secret, Aeropostale, Cortefiel, Studio F, iShop, Vapiano, El Bajío, ALSEA, Innova Sport, Marti and Recorcholis, among others.





Development Status: Parque Puebla



Parque Puebla (Phase I)

- Location: Metropolitan Area of Puebla
- Expected completion date: 1H2017
- Estimated total Investment: Ps. \$2.6 billion (excluding land)
- We have successfully started the construction of Parque Puebla.
- GLA 89,000 sqm
- Already working in pre-leasing agreements
- We are in process of signing to the entry of Liverpool, Sears and several sub-anchors, including cinemas and other tenants.





Development Status: Las Antenas



Las Antenas (Phase I)

- Location: Iztapalapa, Mexico City
- Expected completion date: 2017
- Estimated total investment Ps. \$3.0 billion (excluding land)
- We have successfully started the construction of Las Antenas
- GLA 86,500 sqm
- Already working in pre-leasing agreements with two anchor stores as well as several subanchors, including cinemas.

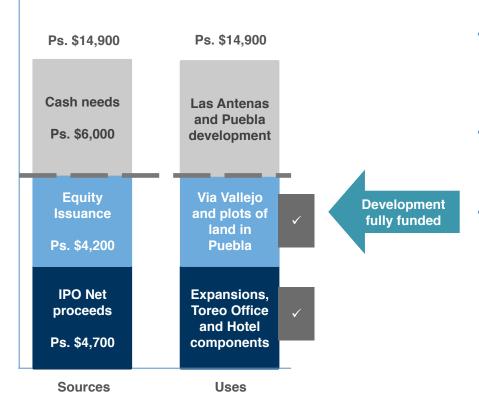




Financing Sources



How will we finance the growth of our Current Development Portfolio?



- As of 4Q15 we had Ps. \$2.3 billion in our balance sheet that is being deployed in the development of our projects.
- We are a well-capitalized public entity, currently with no debt.
- We have signed, and have not yet disposed, a a revolving committed line of credit for Ps. \$1.5 billion for the next 4 years as part of the necessary resources to fund the developments in progress, including the development of Puebla and Las Antenas.





Appendix

Mexico City Office Market Overview as of 4Q15



Submarket	Buildings	Inventory	Vacancy	- Vacancy Rate %	USD/ : Market	sqm/ Monthly Danhos´ New Office developments	Sqm under Development 2016-2019	Total sqm project TBD	
Bosques	18	302,391	16,375	5.4%	24.6				
Insurgentes	44	674,036	46,141	6.8%	26.3		459,936	381,704	
Interlomas	12	100,252	8,413	8.4%	21.5		15,000	36,482	Norte
Lomas Altas	7	84,042	13,329	15.9%	23.3		31,000	40,000	
Lomas Palmas	61	625,085	89,544	14.3%	33.2	37.0	64,688	101,478	Azcapotzalco Gustavo A. Madero
Norte	22	404,510	225,891	55.8%	18.5	21-23	135,074	125,047	
Periferico Sur	30	394,052	28,597	7.3%	25.2		336,738	156,993	None
Polanco	38	935,259	108,979	11.7%	31.3		328,365	100,686	
Reforma Centro	19	673,228	159,833	23.7%	32.2		271,748	105,117	Miguel
Santa Fe	72	1,141,574	50,777	4.4%	22.6		345,538	162,750	Polanco
Total	323	5,334,430	747,881	14.0%	26		1,988,089	1,210,256	
Source: Coldwell Bank	er 4Q15								Lomas Centro Ventstano
									Palmas Palmas

- New office developments located in the most dynamic submarkets of Mexico City Metropolitan Area (MAMC).
- Toreo and Torre Virreyes are ready to meet the highest quality standards of potential tenants.

